


VOLUNTEER TOOLKIT USER GUIDE: Troop Leader/Co-Leader


Updated: Fall 2022



Volunteer Toolkit User Guide

Table of Contents

Who Has Access | 2 Where to Find the Volunteer Toolkit | 3 Basic Navigation | 3 Finances | 9 First-Year Troop Leader Experience | 10



Who Has Access

NOTE: If you hold multiple roles, you'll have a Volunteer Toolkit account for each—all under one login! Look for the gray drop-down box in the upper-left corner of your screen to navigate between accounts.

Troop Leaders And Co-Leaders

Active volunteers registered for the current Girl Scout membership year in a troop leadership role. There should be at least two volunteers with access to the same troop account in the Volunteer Toolkit.



Troop Finance Volunteers

Active volunteers registered for the current Girl Scout membership year in a troop finance/administration role. This role will only have the ability to edit and submit the finance report found on the Finances tab. All other tabs will be read-only.

Caregivers of Girl Scouts In A Troop

Each primary caregiver has access to see their troop's Volunteer Toolkit account. They have readonly permission for the meeting schedule and agendas, plus additional resources. (Caregiver accounts can only be accessed if the troop leader has set up a year plan.)

Caregivers of Individually Registered Girls (Juliettes)

Each primary caregiver of a currently registered Girl Scout who is not part of a troop will get troop leaderlike access with their Girl Scout(s). Access is granted through the council based on confirmation of individually registered status.

Demo Access

Available for supporting volunteer and staff roles that need access to the Volunteer Toolkit for training purposes. Demo access mirrors troop functionality but does not contain individual or troop information. These users will have two demo accounts under the gray drop-down ("Troop Demo - Troop Leader" and "Demo - Parent") and can see both sides of the troop experience. Access is granted through the council based on placement in designated support roles.

Where to Find the Volunteer Toolkit



The Volunteer Toolkit can be used from any computer, tablet, or smartphone with internet access. For best results, use a Toolkit-friendly browser, such as Chrome or Firefox, with a cleared cache, and visit **www.gssem.org**.

In the upper-right corner of your screen, click the gold myGS icon to login to myGS using the credentials provided when you registered. Once logged in, from the My Account page, select "Volunteer Toolkit" from the left menu.

Basic Navigation

The Volunteer Toolkit is divided into tabs that each have unique tools to help you plan your troop year and manage each meeting with ease. If you're on a computer, you'll see the green tabs across the top of your browser window. Mobile users will see a gray drop-down menu at the top with tabs beneath.

You'll notice three icons on almost every page of the Volunteer Toolkit:








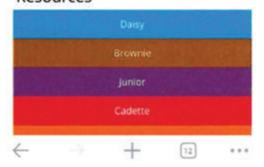
Print allows you to print a copy of your current screen.

Download allows you to download calendar appointments (from the Year Plan tab), pages, and resources.

Seek additional **help** by clicking the green question mark icon or by clicking "Take a Guided Tour."



Resources



My Troop

Here you will find information for your Girl Scout(s) and their achievements. Click the green arrow next to each name to expand and see each Girl Scout's personal information, including a snapshot of achievements and attendance.

From this tab, you can also see the images of any achievements your Girl Scout has earned, download and print a report with her achievement and attendance information, and renew membership.



ACHIEVEMENTS FOR ADDISON



Becoming Me for Girl Scout Seniors 08/02/2021



Shapes in Nature 08/06/2021



Design with Nature 08/06/2021

▼ TROOP 30078 INFO

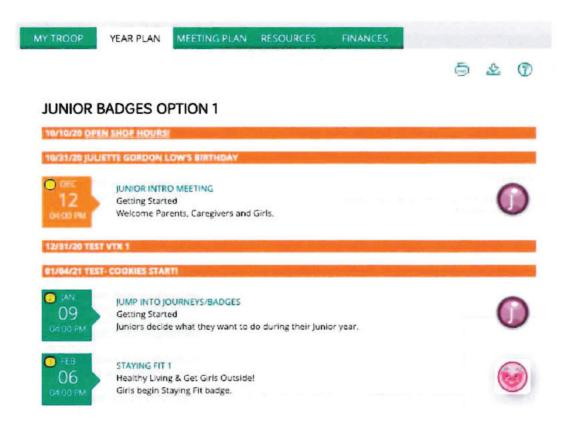
Addison Test13User VTKScenario3 (555) 777-8622 Test DOB: 1/4/2007 3 Fake Street Email Opt In Photo Opt In Fake . AK Text Opt In Postal Opt In AGE: 15 99997 Phone Opt In GRADE: 10 Achievements: Attendance:

RENEW NOW

UPDATE CONTACT INFO

Year Plan

From this tab, you can see the schedule of meetings your troop leader has set up along with the badges, Journeys, and awards your Girl Scout(s) will work on during their troop year. You'll be able to click on each meeting to see more information in the Meeting Plan tab. Meetings and badges are only part of a go-getting Girl Scout's troop year! You'll also see things like field trips, service projects, events, or cookie booth sales on your year plan as well, based on what your troop leader adds. Any activity that isn't a regular meeting will appear in blue and show up chronologically.



From this tab, you can also **preview requirements** of a badge, Journey, or award by clicking on its image, and **view previous year plans** and important milestones from your local area.

Milestones

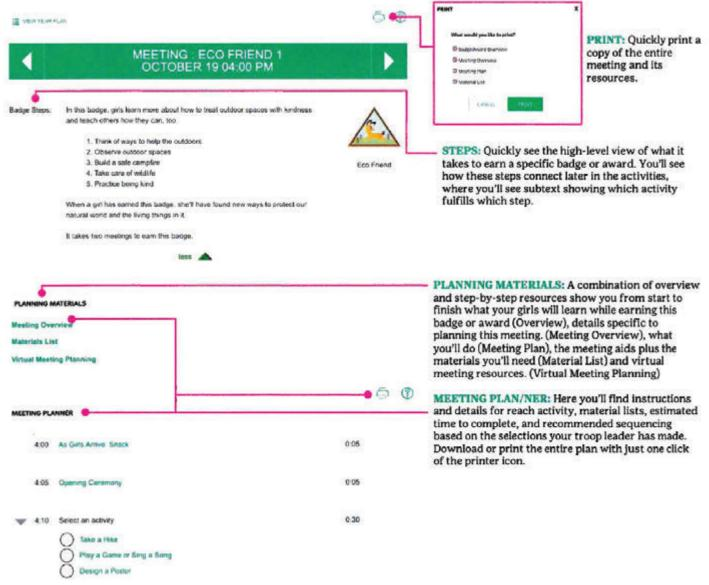
You might see orange bars across your Year Plan tab in chronological order with your other meetings and activities. These are important dates, events, or updates your local Girl Scout staff want you to know about. These may also include links to additional information that relates to the date and title of the milestone.


View Past Year Plans

Each year on September 30th, the Volunteer Toolkit resets and archives your year plan. However, you'll still be able to view the plan through the green "Past Years" link at the top of your Year Plan tab. Note that achievement and attendance records do not archive; **please download a copy of this information for your records**.

Meeting Plan

Here you'll find the tools to make each badge, award, meeting, and activity a success. We've provided meeting prep information, materials lists, and even suggested scripts for many activities. From this tab, you can also find the location for a specific meeting (whether it be virtual or in person).





MEETING AIDS: Once expanded using the green drop-down arrow, you'll see documents, videos, and links are the leg up you need to complete the activities in each meeting! Some are geared toward the adult supporting the meeting, and some are for girls completing the activities. You can find more information on how to use these resources in the activity plan.

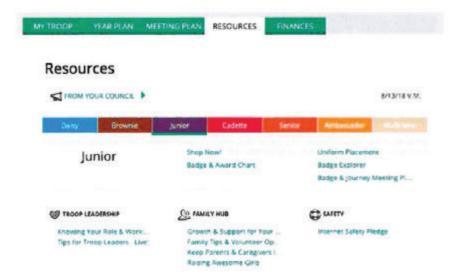
ADDITIONAL RESOURCES: Take your meeting to the next level! These videos, documents, or suggested events go beyond the required steps for a badge or award, and they can help your troop take a deeper dive into the topics they're most excited about. You'll also find links to the Girl Scout shop to purchase booklets and awards.

SURVEY: Have feedback? We'd love to hear it! Share your thoughts after the meeting.

Resources

Under this tab, you'll find answers to your pressing Girl Scout questions-like where to put pins or badges on a uniform, which special awards Girl Scouts can earn, or how to lead well-loved Girl Scout traditions-along with national and local resources by topic.

From this tab you can also gain access to the Girl Scout Shop from each program level, download



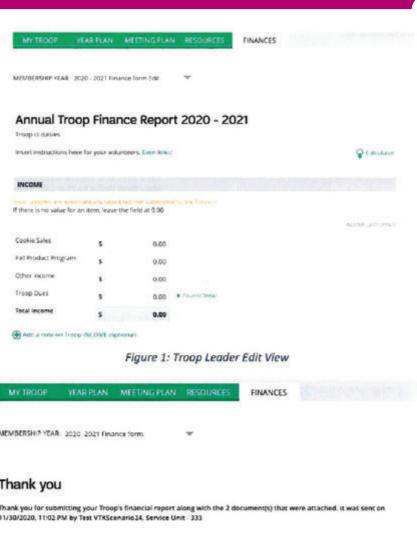
reference documents for all the awards a Girl Scout can earn, and explore tips for troop leaders and other roles. All users can see this tab and interact with it in the same way.

Finances

Troop Dues

. 5

As the troop finance volunteer, you have full access to the Finance Tab so you can easily submit your troop's year-end finance report and other necessary information to wrap up the troop year. When you submit your form, you can also attach your May bank Statement, which is a required component of your annual troop finance report. You'll be sent a confirmation email with a copy of the report as well. Once you or your troop leader has submitted their end-of-year finance report, all caregivers in your troop can see your troop's financial summary.



Thank you Thank you Thank you or submitting your Troop's financial report along with the 2 document(s) that were attached, it was sent on 11/30/2020, 11:02 PM by Test VTXScenario24, Service Unit - 333 Annual Troop Finance Report 2020 - 2021 Troop ct juniors INCOME Cooke Sales 5 10:00 Dehr Income 5 5:00

Figure 2: Parent View Once Submitted

1.00

First-Year Troop Leader Experience

The First-Year Troop Experience supports new leaders with additional guidance to get them acquainted with the Volunteer Toolkit. After logging in, you'll be prompted to follow a guided path with recommended steps to simplify your onboarding process.

For Caregivers: simply click "I am not a troop leader" to bypass this process.

If you'd like to see what this experience looks like, click "Take a Guided Tour" on any of the Volunteer Toolkit tabs to see the same guidance that a new leader would.

